# Genie® GTH™-1056

### **Specifications**

Models	GTH-1056	
Measurements	US	METRIC
Maximum lift height	56 ft 7 in	17.25 m
Maximum forward reach	42 ft	12.80 m
A Height, stowed	8 ft 6 in	2.59 m
B Length, stowed (without forks)	22 ft 6 in	6.86 m
Width	8 ft 6 in	2.59 m
© Wheelbase	11 ft 6 in	3.50 m
Ground clearance, center	1 ft 3 in	0.38 m
Ground clearance, axle	1 ft 6 in	0.46 m
Fork cross section	2.25×4 in	57×101 mm

### **Productivity**

Maximum lift capacity	10,000 lb	4,536 kg	
Lift capacity at maximum height	5,000 lb	2,268 kg	
Lift capacity at maximum reach	3,000 lb	1,361 kg	
Raise/Lower boom	15/1:	15/12 sec	
Extend/Retract	23/3	23/30 sec	
Drive speed	15 mph (74hp PS)	24 km/h (74hp PS)	
	10 mm/h (101hm DC)	00 Irms /h /101 hm DC\	

 Drive speed
 15 mph (74hp PS)
 24 km/h (74hp PS)

 18 mph (121hp PS)
 29 km/h (121hp PS)

 Draw bar pull/ Break out force
 23,000 lb (74hp PS)
 10,433 kg (74hp PS)

 25,000 lb (121hp PS)
 11,340 kg (121hp PS)

 Frame leveling (side to side)
 10°

 Turning radius, outside (4WS)
 14 ft
 4.27 m

Turning radius, outside (4WS)	14ft	4.27 m
Auxiliary hydraulic flow	2-15 gpm	7.6-56.8 lpm
Auxiliary hydraulic pressure	3,170 psi	220 bar
Tires, standard size	Genie Enduro A/T 400/75-28	

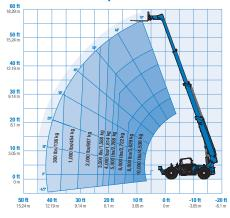
#### **Power**

Power source	Diesel		
Electrical system voltage	12V		
Alternator	Deutz TCD 3.6 - 95 amp		
Battery	1000 CCA 0°F (-18°C)		
Hydraulic tank capacity	27 gal	102.2L	
Hydraulic system capacity (w/tank)	52 gal	189.2L	
Fuel tank capacity	30 gal	113.6L	

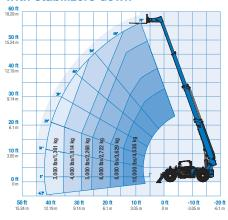
### Weight

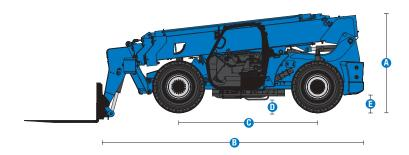
Weight*	31,900 lb	14,470 kg

## Range of motion GTH-1056 with stabilizers up



## Range of motion GTH-1056 with stabilizers down





<sup>(2)</sup> Load ratings vary depending on attachment.



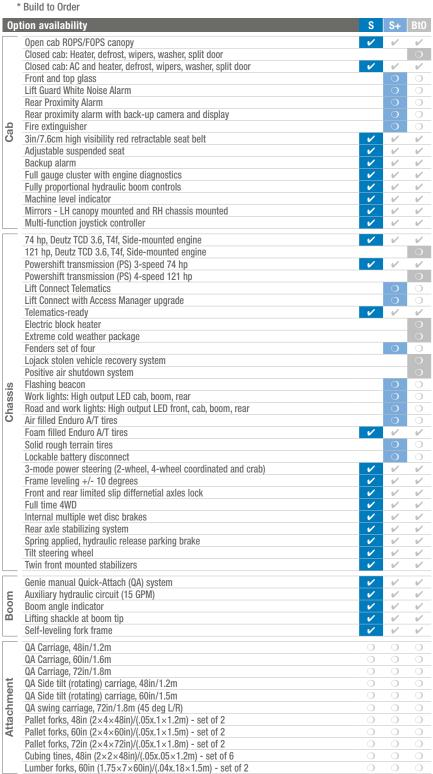
<sup>(1)</sup> Weight will vary depending on options and/or country standards.

Telehandlers ANSI A92.20, CSA B354.6

# Genie® GTH™-1056

### SKU: Standard Model

- GTH10561AF0148: GTH-1056, 74 hp, PS, Open cab
- GTH10561AF0148: GTH-1056, 121 hp, PS, Open cab
- GTH10561AF0145: GTH-1056, 74 hp, PS, Closed cab w/ AC and heater, road and work lights, flashing beacon
- GTH10561AF0147: GTH-1056, 121 hp, PS, Closed cab w/ AC and heater, road and work lights, flashing beacon



S Standard S+ Standard + Bt0 Build to Order Standard Features **Options** 








**Side Mounted Engine** 

Lift Shackle

**Long Life Tires** 



### Other Accessories(1)

Fire extinguisher

(1) More accessories available from Genie Genuine Parts.

Product specifications are subject to change without notice or obligation. Photographs and/or drawings herein are for illustrative purposes only. Refer to the appropriate Operator's Manual for instructions on proper equipment use. Failure to follow instructions in the Operator's Manual may result in serious injury or death. The only warranty applicable to our equipment is the standard written warranty applicable to the particular product and sale and we make no other warranty, express or implied. Products and services listed may be trademarks, service marks or trade names of Terex Corporation and/or their subsidiaries in the USA and many other countries. Terex, Genie, Quality By Design, Xtra Capacity, Lift Power, Lift Guard, Lift Tools, Lift Connect and Tech Pro Link are registered trademarks of Terex Corporation or its subsidiaries.



