Telehandlers ANSI A92.20, CSA B354.6

Genie® GTH™-1256

Specifications

Models	GTH-	GTH-1256	
Measurements	US	METRIC	
Maximum lift height	56 ft 3 in	17.15 m	
Maximum forward reach	42 ft	12.80 m	
Reach at maximum height	7 ft 11 in	2.41 m	
A Height, stowed	8 ft 8 in	2.63 m	
B Length, stowed (without forks)	22 ft 8 in	6.91 m	
Width	8 ft 6 in	2.59 m	
© Wheelbase	11 ft 6 in	3.51 m	
Ground clearance, center	1 ft 3 in	0.38 m	
G Ground clearance, axle	1 ft 6 in	0.46 m	
Fork cross section	2.4×4 in	61×99 mm	

Productivity

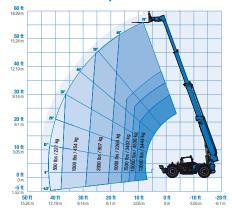
Productivity				
Maximum lift capacity	12,000 lb	5,443 kg		
Lift capacity at maximum height	6,000 lb	2,721 kg		
Lift capacity at maximum reach	3,500 lb	1,588 kg		
Raise/Lower boom	20/17 sec			
Extend/Retract	35/28.5 sec			
Drive speed	17 mph (121hp PS)	27 km/h (121hp PS)		
Draw bar pull/ Break out force	25,000 lb (121hp PS)	11,340 kg (121hp PS)		
Frame leveling (side to side)	10°			
Turning radius, outside (4WS)	14 ft 3 in	4.34 m		
Auxiliary hydraulic flow	2-15 gpm	7.57-56.8 lpm		
Auxiliary hydraulic pressure	3,200 psi	220.6 bar		
Tires, standard size	Genie Enduro A/T 400/75-28			

Power

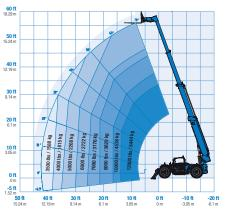
Power source	Diesel		
Electrical system voltage	121	12V	
Alternator	Deutz TCD 3.6 - 95 amp		
Battery	1000 CCA 0°F (-18°C)		
Hydraulic tank capacity	27 gal	102.2L	
Hydraulic system capacity (w/tank)	52 gal	196.8L	
Fuel tank capacity	30 gal	113.6L	

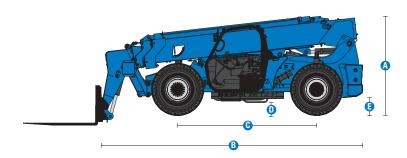
Weight		
Weight*	34,500 lb	15,649 kg

Range of motion GTH-1256 with stabilizers up



Range of motion GTH-1256 with stabilizers down





⁽²⁾ Load ratings vary depending on attachment.



⁽¹⁾ Weight will vary depending on options and/or country standards.

Telehandlers ANSI A92.20, CSA B354.6

Genie® GTH™-1256

SKU: Standard Model

- GTH12561AF0024: GTH-1256, 121 hp, PS, Open cab
- GTH12561AF0025: GTH-1256, 121 hp, PS, Closed cab w/ AC and heater, road and work lights, flashing beacon
 - * Build to Order

.0	tion qualishility	C	C	DAQ.
Up	tion availability	S	S+	Bt0
	Open cab ROPS/FOPS canopy	V	V	V
	Closed cab: Heater, defrost, wipers, washer, split door			0
	Closed cab: AC and heater, defrost, wipers, washer, split door	V	V	<u> </u>
	Front and top glass		0	0
	Lift Guard White Noise Alarm		0	0
	Rear Proximity Alarm		0	0
0	Rear proximity alarm with back-up camera and display Fire extinguisher		0	0
Cab	3in/7.6cm high visibility red retractable seat belt	V	V	
	Adjustable suspended seat	<i>V</i>	~	
	Backup alarm	V	V	
	Full gauge cluster with engine diagnostics	V	~	
	Fully proportional hydraulic boom controls	~	~	
	Machine level indicator	~	V	
	Mirrors - LH canopy mounted and RH chassis mounted	V	V	
	Multi-function joystick controller	V	V	· /
\vdash	· ·		-	
	121 hp, Deutz TCD 3.6, T4f, Side-mounted engine	<i>V</i>	V	
	Powershift transmission (PS) 4-speed 121 hp Lift Connect Telematics	V	V	<u>/</u>
	Lift Connect vith Access Manager upgrade		0	0
	Telematics-ready	V	<i>V</i>	
	Electric block heater		-	
	Extreme cold weather package			0
	Fenders set of four		0	0
	Lojack stolen vehicle recovery system			0
	Positive air shutdown system			0
	Flashing beacon		0	0
w	Work lights: High output LED cab, boom, rear		0	0
SSis	Road and work lights: High output LED front, cab, boom, rear		Ō	0
Chassis	Air filled Enduro A/T tires		0	0
$\overline{\circ}$	Foam filled Enduro A/T tires	V	V	V
	Solid rough terrain tires		0	0
	Lockable battery disconnect		0	0
	3-mode power steering (2-wheel, 4-wheel coordinated and crab)	V	V	V
	Frame leveling +/- 10 degrees	V	V	V
	Front and rear limited slip differnetial axles lock	V	V	V
	Full time 4WD	V	V	V
	Internal multiple wet disc brakes	V	V	V
	Rear axle stabilizing system	V	V	V
	Spring applied, hydraulic release parking brake	V	V	V_
	Tilt steering wheel	V	V	V
	Twin front mounted stabilizers	V	V	V_
	Genie manual Quick-Attach (QA) system	V	V	V
٦	Auxiliary hydraulic circuit (15 GPM)	V	V	V
Boom	Boom angle indicator	V	V	V
m	Lifting shackle at boom tip	V	V	V
	Self-leveling fork frame	V	V	V
	QA Carriage, 48in/1.2m	0	0	0
	QA Carriage, 60in/1.6m	0	-	-
	QA Carriage, 72in/1.8m	0	<u> </u>	<u> </u>
Ħ	QA Side tilt (rotating) carriage, 60in/1.5m	<u> </u>	<u> </u>	<u> </u>
len	QA Side tilt (rotating) carriage, 48in/1.2m	0	<u> </u>	<u> </u>
hr	QA swing carriage, 72in/1.8m (45 deg L/R)	0	<u> </u>	<u> </u>
Attachment	Pallet forks, $48in (2\times4\times48in)/(.05x.1\times1.2m)$ - set of 2	0	0	<u> </u>
	Pallet forks, 60in (2×4×60in)/(.05x.1×1.5m) - set of 2	0	0	<u> </u>
	Pallet forks, 72in (2×4×72in)/(.05x.1×1.8m) - set of 2	0	0	0
	Cubing tines, 48in (2×2×48in)/(.05x.05×1.2m) - set of 6	0	0	0
	Lumber forks, 60in (1.75×7×60in)/(.04x.18×1.5m) - set of 2	0	0	0
	, (










Side Mounted Engine

Lift Shackle

Long Life Tires



Other Accessories(1)

Fire extinguisher

(1) More accessories available from Genie Genuine Parts.

Product specifications are subject to change without notice or obligation. Photographs and/or drawings herein are for illustrative purposes only. Refer to the appropriate Operator's Manual for instructions on proper equipment use. Failure to follow instructions in the Operator's Manual may result in serious injury or death. The only warranty applicable to our equipment is the standard written warranty applicable to the particular product and sale and we make no other warranty, express or implied. Products and services listed may be trademarks, service marks or trade names of Terex Corporation and/or their subsidiaries in the USA and many other countries. Terex, Genie, Quality By Design, Xtra Capacity, Lift Power, Lift Guard, Lift Tools, Lift Connect and Tech Pro Link are registered trademarks of Terex Corporation or its subsidiaries.

01/23



